



Road Safety Unit

Introduction to Road Safety and Roads Policing
May 2022





LEARN 2 LIVE | MY STORY

Harry

Police Officer

"Imagine four 747s crashing every year in which everybody dies. We surely would have a public inquiry. Well that's UK equivalent of fatal collisions. We should not accept this and must be innovative"

"More people die on our roads than murder and terrorism combined"

Detective Chief Supt. Andy Cox
Head of crime and intelligence, Lincolnshire Police
National lead for fatal collision investigation

More than 50 lives are lost on the roads of Avon and Somerset every year and this figure has plateaued over the last 8 years.

Data and Insight



DISTRACTION LEADS TO DEVASTATION. STAY FOCUSED WHEN DRIVING.

12 MONTHS POLICING AVON AND SOMERSET ROADS

Based on 2020-2021 police data



Road related offences reported uploaded dash

2,300

Drink or drug drivina arrests



Fatal Road Traffic

Collisions (RTC) attended



Injury Road Traffic Collisions (RTC) attended

Vehicles seized



Speeding

offences

detected

Abnormal load movements

142,000

Near miss reports from vulnerable road users





speeding drivers

Using evidence to respond to risk, concern and demand



Scan the code to find out more about the work of our specialist roads policing teams.



Drink and Drug Driving





245 arrests made during the largest operation in recent years

This equates to 12 collisions where people were killed through drink or drug driving. An increase from 2020 10 (1/4 of Fatal RTC's)

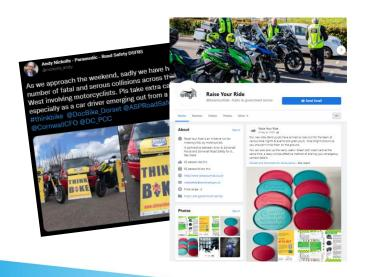
- 221 drink & 39 drug drive arrests made
- A further 12 people were arrested for drink/drug driving on New Year's Day
- 25-34 age group accounted for almost a third (82) of arrests
- 25-44 62 arrests
- Under 25's accounted for 47 arrests
- Officers stopped and educated more than 2,000 drivers about drink/drug driving in 55 roadside stop checks across the month.

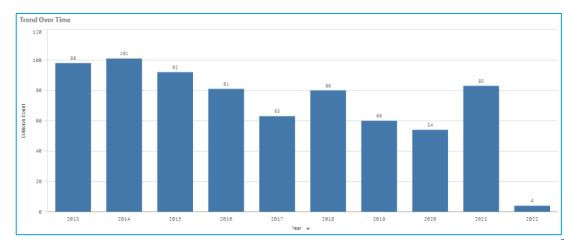
Motorcyclists



8 Fatal RTCs in 2021

Recent analysis indicated 50/50 between rider and driver error





83 Serious Injury Collisions in 2021



Parking Buddies



School patrols: engagement with pupils and parents



Dashcam – 3rd party reporting of road related offences





1907 reports 767 WL 933 NIP 207 NFA

2020

3453 reports 2052 WL 1509 NIP 481 NFA

2021



1484 reports that resulted in:

920 warning letters (WL)747 prosecution letters (NIP)

115 reports

65 WL

74 NIP

14 NFA

JAN

137 reports

85 WL

65 NIP

28 NFA

FEB

290 reports

217 WL

145 NIP

27 NFA

B MAR

327 reports

196 WL

126 NIP

38 NFA

APR

297 reports

143 WL 187 NIP

36 NFA

MAY

320 reports

214 WL

150 NIP 36 NFA

. . . .

JUN

Camera Upload Figures: First 6 months of 2021



Who submitted the 1484 reports?

1008

reports

Cyclist

392

reports

Driver

6

reports

Horse Rider

67

reports

Pedestrian

11

reports

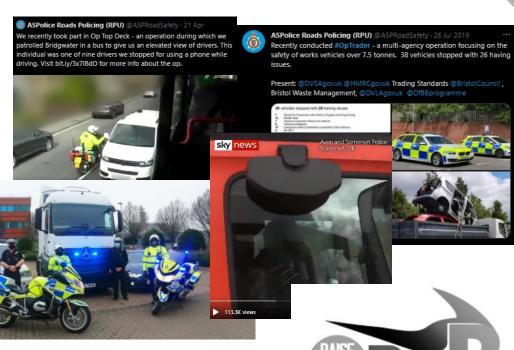
Motorcyclist

Camera Upload Figures: First 6 months of 2021

Operations and Initiatives



- Raise Your Ride
- Tramline
- Top Deck
- Close Pass
- Trader



Community SpeedWatch





- 1600 Volunteers
- 50k Letters in the last 12 month
- New SLA 2022





Community SpeedWatch Handbook

Guidance and Procedure

Created: 01/01/2019
Last updated: 23/04/2021
Next Review Date: 31/12/2021
Directorate: Neighbourhood and Partners
Owner: Gupt. Dimon Brickwood
Author: Damien Devanny
Current version: 3.0

Questions?



